

189 Gordon Street, Elk Grove Village, IL 60007-1118 Phone : 1-847-718-6500 ● Fax : 1-847-718-0603

Email: engraving@hedmanco.com

SIGNATURE SPECIMEN FORM FOR *HE, EDP* AND *DI* SERIES

Sales Code:		Auth	orized Dis	tributor's Sigr	nature		
PO # for Inquiry:		Type of	Turnarour	nd Desired:	24 Hrs.	Priority 1	Economy
Ship To: Dis	tributor C	Customer					
ORDER WILL NO	OT BE PROCES	SED WITHOUT	CUSTOME	R INFORMA	TION		
Official to whom F	Plate(s) should b	e sent to:					
	` '						
Mod	el	EPROM/DISKETTE INFORMATION					
HE1500/2500		Item Required			es for HE2500/2600, kes for HE1700.		
HE1600/2600	Ne	ew Eprom or Disk		tillee prelix	Prefix #		Prefix #4
HE1700		uplicate Eprom or Disk	(I ICIIX #	-2	T TOTIX #4
PC8000		Serial / Order #:	ļ				
EDP1000/2000		Prefix #1			Prefix #	! 3	Prefix #5
EDP3000/3600)						
or EDPPLUS							
DI100		dentifier Information:					
DI50	N	Maximum of 32 charac	ters includin	g spaces and pu	nctuation. Not re	equired for HE1700	0.
Quantity:							
	•	0/3600, EDPPLUS & D 1/2000 Models when si	igning 3.5" d	ocuments. ord		, please furnish of previous order:	
				RE INFORM			
	•	Please provide printed				•	Please indicate below
-	•	ne number to the left of nature will be considere				-	if background or UV legend is required:
	_	ends will be added abo	_				
For I	Multiple Signat	ures Only					
Тор Sig	Top Sig	Top Sig	_ (3)				
Middle Sig	Middle Sig		_				
Bottom Sig	Bottom Sig	Bottom Sig	_ '	Print Name:			
				Title/Legend (if re	equired):		
				<u> </u>	'		
(1)			(4)				
Print Name:				Print Name:			
Title // a cond (if no coined).				i			
i itie/Legena	(if requirea):			Title/Legend (if re	equirea):		_
(2)			(5)				 _
							Standard UV Legend for use
Print Name:			Print Name:			with flourescent ink roll.	
Title/Legend (if required):					· in- d).		
litle/Legend	(ir requirea):			Title/Legend (if re	equirea):		

PLATE CONFIGURATION

INSTRUCTIONS:

- One form for each unique set of plate(s) or EPROM
- Be sure all appropriate information has been completed on both sides of this form.
- all appropriate information must Be confined within spaces outlined.
- Please note any specific size requirements in the "Special Instructions" box.
- We will retain reorder and reference information for 24 months.
- Customer must provide Hedman order number for all plate reorders.
- Customer may provide either Hedman order number or serial number for all duplicate EPROM reorders.

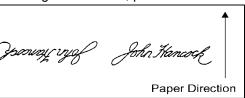
*NOTE: When ordering DI Validator Plates, customer must submit "Specimen Sheet" and "Validator Layout Sheet".


EDP/DI PLATE AND PATCH OPTIONS								
Model	Imprint Type	Dating/Numbering	Dater/Numbering					
Woder	пприни туре	Options	Configuration					
EDP1000/2000	Signature or	Availa	Available on DI100 & DI50					
EBF 1000/2000	Endorsement Plate	Dating	Holder Mounted					
EDP3000/3600	Signature or	Dating	Tiolder Woultted					
or EDPPLUS	Endorsement Patch	Batch Numbering	(Dater Assembly not Included)					
DI100	Available on DI100 Only							
טוווט	*Transcript	Dating and	Plate Mounted					
DIFO	Validating	Batch Numbering	Replacement Plate for					
DI50	Crash Imprint	(Plate Mounted Only)	Plate Mounted Dater					
	EDD SEDIES ONLY	Blos	Please offix Logo Sool Endersoment or					

EDP SERIES ONLY

- Please indicate in the signature box below the proper mounting position.

If a logo is included, please indicate the relative location.





Please affix Logo, Seal, Endorsement or Non-Standard Artwork in the space below.

DI SERIES ONLY

- Please indicate the proper mounting position in the layout box below .



Special Instructions:

Standard Di50 Endorsement
Paper Direction

PAY TO THE ORDER OF ABC BANK FOR DEPOSIT ONLY XYZ COMPANY 5555-55555

2002,01 ysM


Standard DI100 Endorsement

Paper Direction

PAY TO THE ORDER OF ABC BANK FOR DEPOSIT ONLY XYZ COMPANY 5555-55555

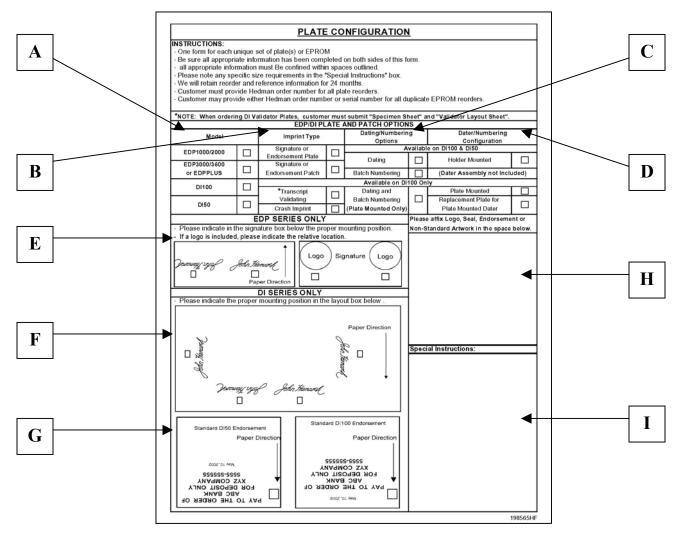
Soos tot YeM

Specimen Instructions



- **A.** This section is for general Distributor information such as Sales Code, Authorizing Signature, Distributor Purchase Order, for tracking purposes, the Turnaround Type and whether the engraving order is to be shipped to the Distributor's office or the customer.
- B. This section is utilized for the general customer information. Please note that this section <u>must</u> be completely filled out and that no P.O. Box addresses will be accepted, as Federal Express will not ship to a P.O. Box.
- C. This section is used for indicating what Hedman product this engraving order is being placed.
- **D.** If the engraving order is for either an HE product or PC8000, indicate whether it is a new E-Prom, Disk or duplicate. If it is a duplicate, please indicate either the Serial #, Order # or Invoice # of the original order being duplicated. Custom Prefixes should be provided in the Prefix Boxes provided. Up to 3 prefixes available on HE1500/2500/1600/2600 and PC8000, up to 5 are available on the HE1700.
- **E.** If the engraving order is for an HE product, you may order a 32 Character Identifier, which will print on all Reports.
- F. Indicate the total number of items being ordered. Note: All EDP3000, 3600's, EDPPLUS's and DI100's require 2 plates. Two plates are also required for the EDP1000/2000 models when signing 3.5" checks.
- **G.** If ordering for the EDP or DI Product lines, provide either an Order # or Invoice # when requesting duplicates.
- H. Please provide a signature here, making certain that the signature remains within the designated boxes. The individual's name should also be printed below the signature to assist in clarification of the signature. Titles or Legends may also be included with the signature. Note: Titles will be added under the imprint unless otherwise specified and Legends will be added above the signature unless otherwise specified. Only one signature is allowed per signature box. If Double or Triple signatures are desired, please indicate their appropriate position in section "I".
- I. This section is used when double or triple signature imprints are required. Using the numbers 1-5 to the left of each signature box, indicate the appropriate position of each signature within the imprint. Up to 3 imprints are available for HE products and the PC8000.
- **J.** If backgrounds are desired indicate your choice by marking one of the samples or the UV Security Legend used with the EDP and DI100 models.

Specimen Instructions



It is strongly recommended due to the detailed knowledge of both product and application required for this section, that either the Distributor or Sales Representative complete these portions of the Engraving Order.

- **A.** This section is used for indicating what Hedman product this engraving order is being placed.
- **B.** Select the appropriate Imprint Type for the application. Signature/Endorsement Plates or Patches are available for all EDP & DI Models. Transcript Validating and Crash Imprinting are <u>only available on</u> the DI100 Model.
- C. Dating/Numbering Options are <u>only available on the DI Models.</u> Dating and Batch Numbering are <u>only available on a "Plate Mounted" configuration for the DI100 only.</u>
- D. Dater/Numbering configurations: Holder Mounted Dating or Batch Numbering configurations are available on both DI100 and DI50 Models. (Dater Assembly sold separately). Plate Mounted configurations, either Plate Mounted or Replacement Plate for Plate Mounted (Dater not Included) are only available on the DI100.
- **E.** For all EDP Models, please indicate the proper mounting position of Signature and Logo (if required) as the imprint would appear upon exiting the machine.
- **F.** For DI100 Models, please indicate the proper mounting position of Signature, as the imprint would appear upon exiting the machine.
- G. Select the proper mounting configuration for endorsement for either the DI50 or DI100 Models.
- **H.** Affix any Custom Artwork required for the engraving order here, such as Transcript Seals, Corporate Logos, etc.
- **I.** Record any special requirements or instructions for the engraving order here.